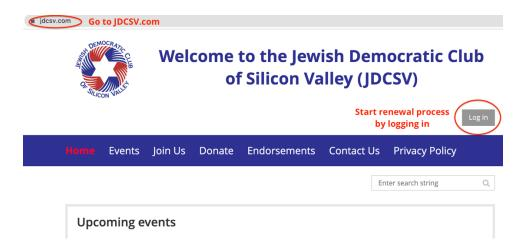
Tutorial on How to Renew JDCSV Membership

START RENEWAL PROCESS

Step 1

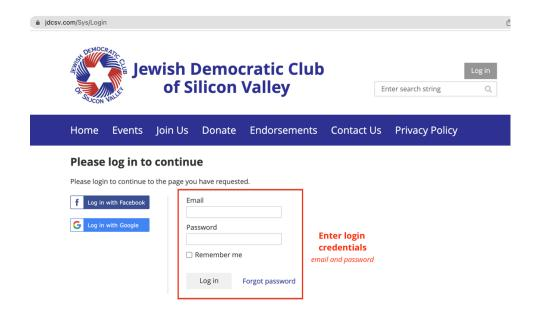
To start the renewal process, member needs to LOGIN

- Go to: JDCSV.com
- Click on "Log in" (on upper-right side of screen)



Step 2

To log in, enter email address and password



Step 3

Click on name to go to member profile to begin renewal process

(on upper-right side of screen)

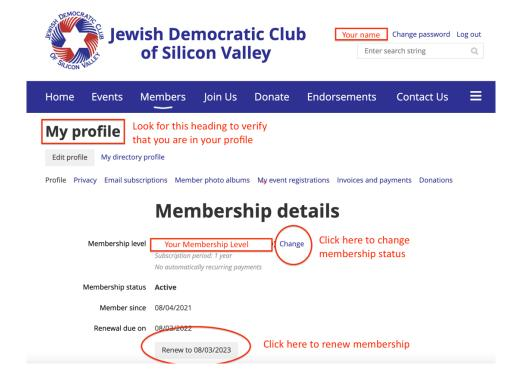


Welcome to the Jewish Democratic Club of Silicon Valley (JDCSV)



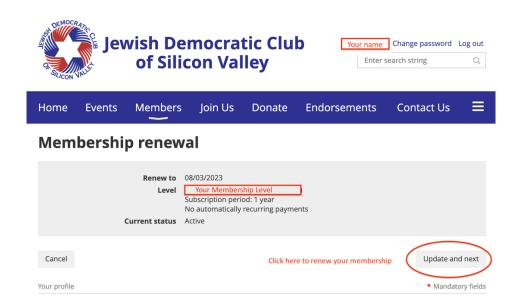
Step 4

- To change membership level, click on "Change" after membership level (in middle of screen)
- To renew membership, click on "Renew to ..." button (at bottom of screen)



Step 5

- Verify new renewal date and membership level (in middle of screen)
- To pay for membership renewal, click on "Update and next" button (at bottom-right of screen)



Step 6

- Verify new renewal date, level, and amount (in middle of screen)
- To pay for membership renewal, click on "Pay online" button (at bottom-right of screen)

